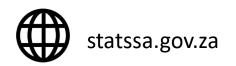
Governance, Public Safety and Justice Survey (GPSJS)

Victims of Crime 2023/24

Risenga Maluleke Statistician-General

Embargo: 27 August 2024, 11:00



stats sa





Department: Statistics South Africa REPUBLIC OF SOUTH AFRICA IMPROVING LIVES THROUGH DATA ECOSYSTEMS

facebook.com/StatsSA



About the GPSJS and its objectives

Victims of Crime Survey (VOCS)

The Victims of Crime Survey (VOCS) was conducted by Statistics South Africa (Stats SA) in 1998. The Institute for Security Studies (ISS) conducted the 2003 and 2007 versions of the VOCS.

Sample size

Stats SA resumed the survey from 2011 – 2017/18, based on a total sample size of approximately 30 000 households across 9 provinces of SA.

New information demands on governance

In 2017 VOCS was redesigned to make room for new information demands on governance. The redesigned survey is called Governance, Public Safety and Justice Survey (GPSJS). GPSJS retains most of the VOCS content.

Levels, trends and perceptions about crime in SA

Provide an overview of the level and trend of crime experienced by households and individuals in SA and explore public perceptions on issues of safety and general perceptions of individuals on gender norms and societal issues.

Complement SAPS Crime Statistics

Complement SAPS crime statistics by providing estimates for quantities that cannot be measured at police stations.







Household experience of crime

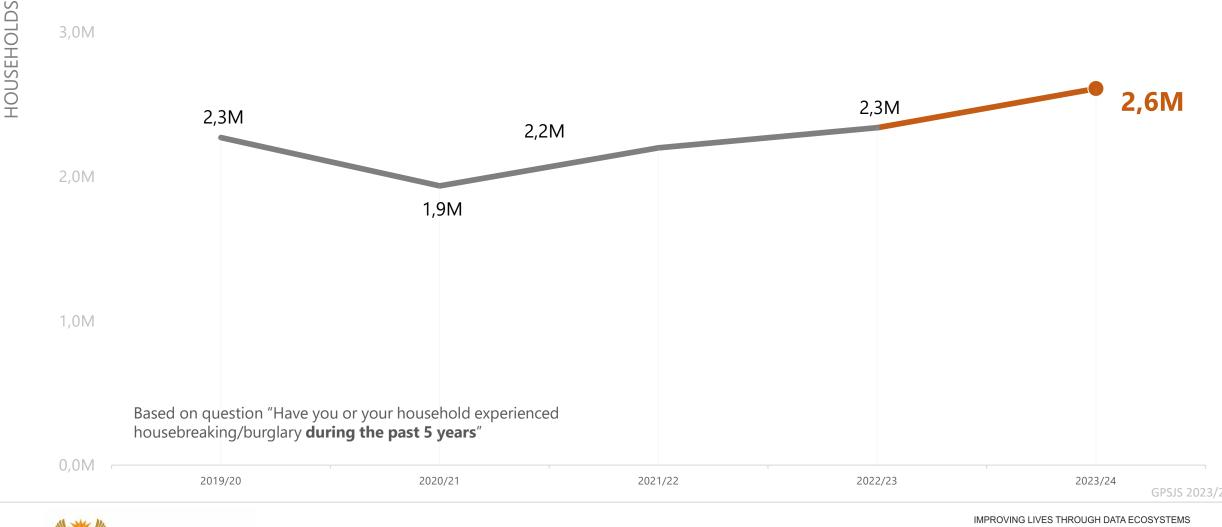
The Victims of Crime modules in GPSJS consists of 7 types of household crimes: Housebreaking, home robbery, theft of motor vehicles, murder, assault, sexual offence and deliberate damaging of dwellings





Around **2,6M** households experienced **housebreaking/burglary** during the **past 5 years**. The experience of housebreaking has increased by 12% from the previous year.

Trends in housebreaking/burglary, 2019/20-2023/24





stats sa Department:

Statistics South Africa

Around **459 000 households** experienced **Home Robbery** during the **past 5 years**.

Trends in home robbery, 2019/20-2023/24

HOUSEHOLDS(000's)

Trends in assault, 2019/20-2023/24 465K 415K 394K **459K** 400 HOUSEHOLDS(000's) 312K 257K 219K 213K 117K 100 125K Based on question "Have you or your household Based on question "Have you or your household experienced Home robbery during the past 5 years" experienced assault during the past 5 years' 2019/20 2020/21 2021/22 2022/23 2023/24 2019/20 2020/21 2021/22 2022/23 2023/24

the past 5 years.

The experience of Home Robbery decreased by 1% from the previous year.

The experience of Assault has increased by 17% from the previous year.

Around **257 000 households** experienced **Assault** during

GPSJS 2023/24

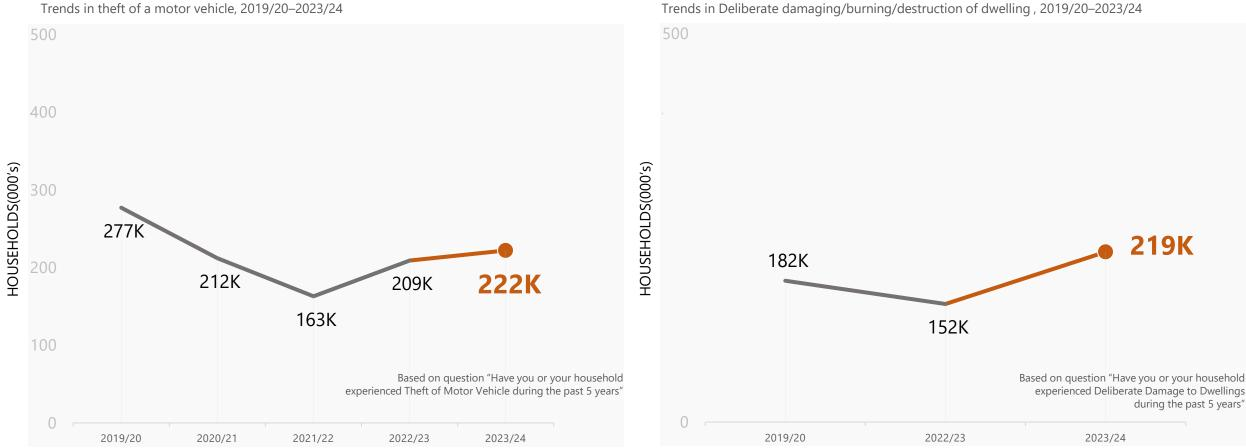
IMPROVING LIVES THROUGH DATA ECOSYSTEMS



stats sa Department: Statistics South Africa REPUBLIC OF SOUTH AFRICA

Around 222 000 households experienced Theft of Motor Vehicle during the past 5 years.

Trends in theft of a motor vehicle, 2019/20-2023/24



The experience of **Theft of Motor Vehicle has increased by 6%** from the previous year.

The experience of Deliberate Damage to Dwellings has **increased by 44%** from the previous reporting period.

Around **219 000** households experienced **Deliberate**

damaging of dwellings during the past 5 years.

GPSJS 2023/24





Around 67 000 households experienced Murder during the past 5 years.

Trends in murder, 2019/20-2023/24

stats sa Department: Statistics South Africa REPUBLIC OF SOUTH AFRICA

HOUSEHOLDS(000's)

Trends in sexual offences, 2019/20-2023/24 80 80 **67K** 60 57K HOUSEHOLDS(000's) 53K 49K 47K 40 43K 40K 39K 32K 25K 20 Based on question "Have you or your household Based on question "Have you or your household experienced murder during the past 5 years" experienced sexual offence during the past 5 years" 0 0 2019/20 2020/21 2021/22 2022/23 2023/24 2020/21 2022/23 2019/20 2021/22 2023/24

The experience of murder has increased by 18% from the previous year.

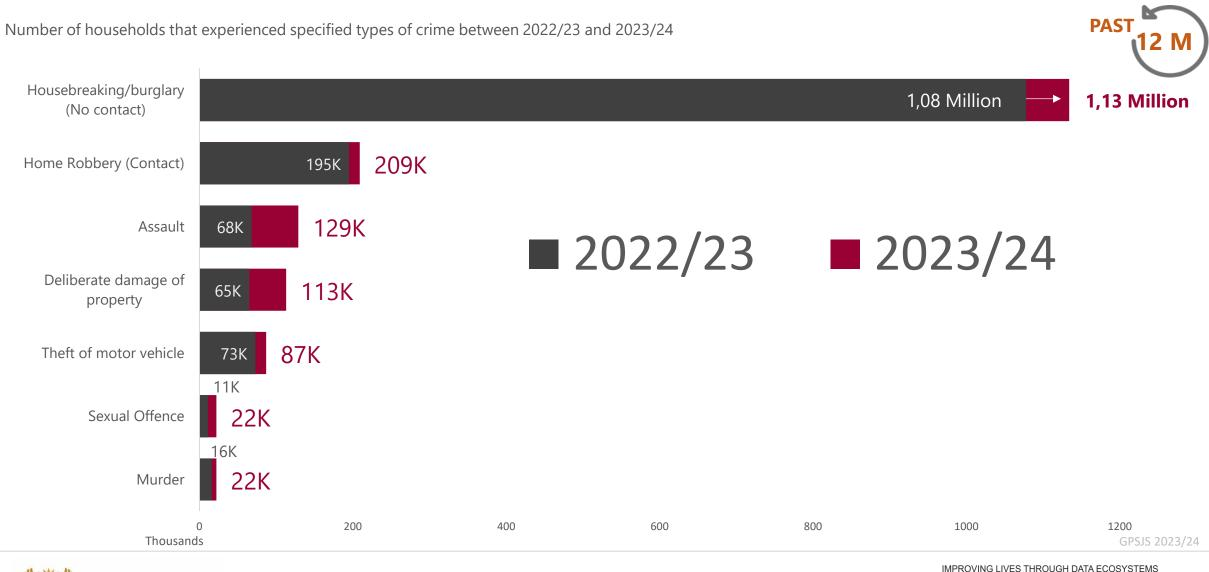
The experience of **sexual offence has decreased** by 4% from the previous year.

Around **47 000** households experienced **Sexual Offence**

during the past 5 years.



Households that experienced Housebreaking increased by 5% in 2023/24 period





About **100% of households** that experienced **Murder** reported all incidences to the police. Less than **50%** of Housebreaking incidents were reported to the police.

Percentage of households that reported incidences of specified type of crime to the police in the 12 months preceding the survey, 2023/24

Murder 22 000 incidences 100,0% Theft of motor vehicle 96 000 incidences 85,8% Sexual offence 25 000 incidences 78,4% Assault 167 000 incidences 67,5%	-		50%	Percentage Repo	orted to Police
Sexual offence 25 000 incidences Assault 167 000 incidences	Murder	22 000 incidences			100,0%
Assault 167 000 incidences 67,5%	Theft of motor vehicle	96 000 incidences			85,8%
	Sexual offence	25 000 incidences		78,4%	
Home Robbery (Contact) 263 000 incidences 57.6%	Assault	167 000 incidences		67,5%	
	Home Robbery (Contact)	263 000 incidences	5	7,6%	
Deliberate damage of dwellings 146 000 incidences 53,8%	Deliberate damage of dwellings	146 000 incidences	53,8%	,)	
Housebreaking/burglary (No contact) 1 484 000 incidences 44,1%	Housebreaking/burglary (No contact)	1 484 000 incidences	44,1%		GP

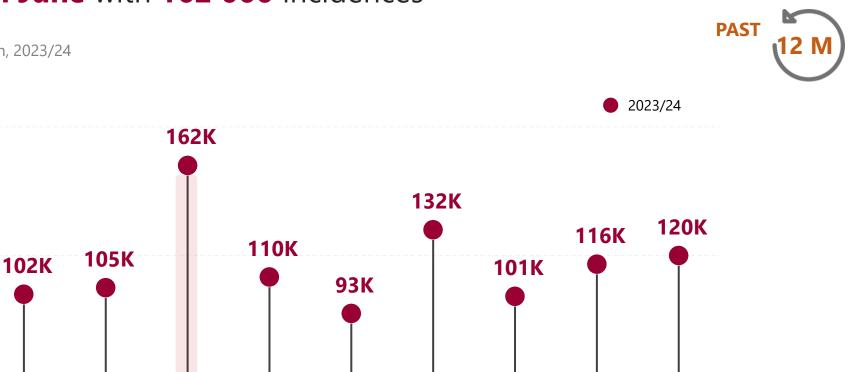


IMPROVING LIVES THROUGH DATA ECOSYSTEMS

PAST



Housebreaking peaked in June with 162 000 incidences



Sept

Oct

Number of incidences of Housebreaking by month, 2023/24

101K

88K

INCIDENCES

180

120

60

Thousands



111K

IMPROVING LIVES THROUGH DATA ECOSYSTEMS

Dec

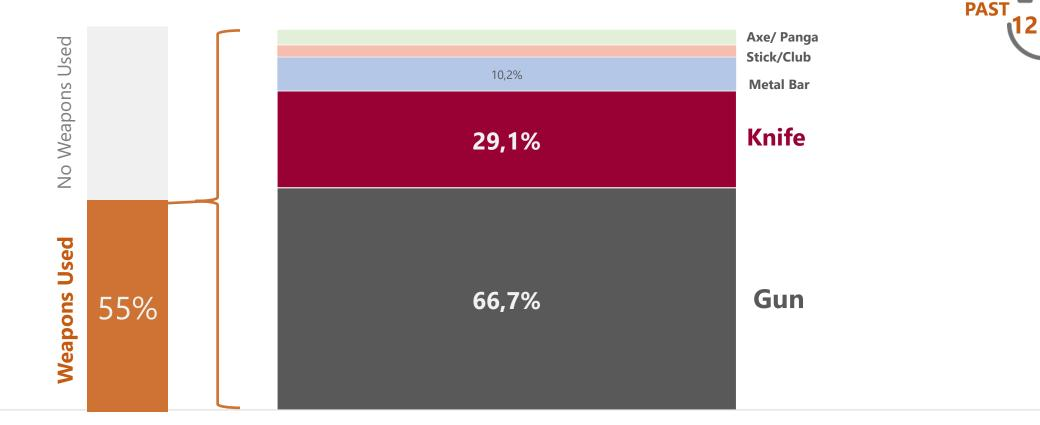
Nov



GPSJS 2023/24

Of the 55% of households that indicated weapons were used during an incident of **Home Robbery**, **66,7% reported that a gun was used.**

Percentage of households that indicated weapons were used during a home robbery, 2023/24



Home Robberry



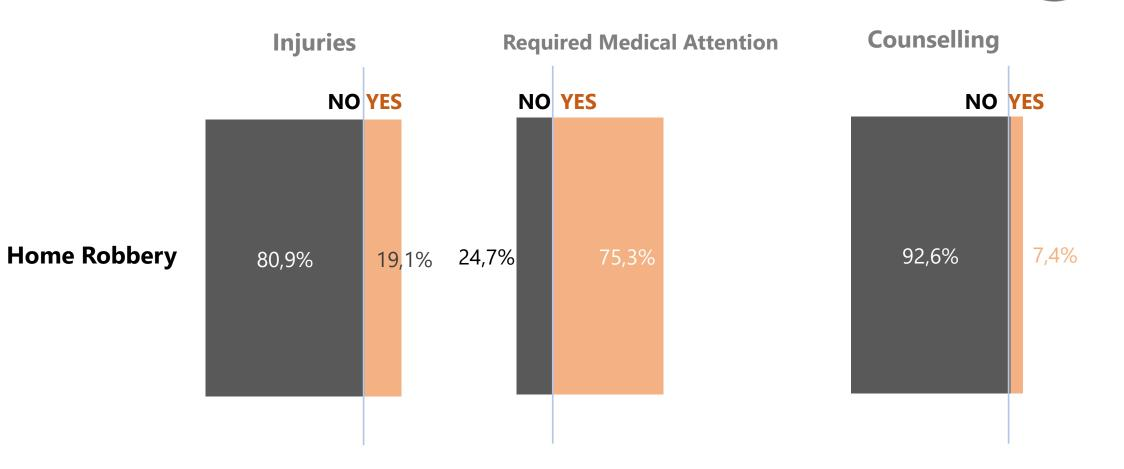
IMPROVING LIVES THROUGH DATA ECOSYSTEMS



GPSJS 2023/24

Around 7,4% of those who experienced home robbery received counselling.

Percentage of households that indicated they were injured, required medical attention and counselled during an incident of home robbery, 2023/24





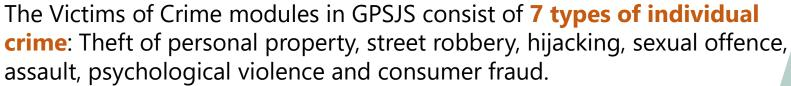
PAST

12 M



Stats sa Department: Statistics South Africa REPUBLIC OF SOUTH AFRICA

Individual Experience of Crime





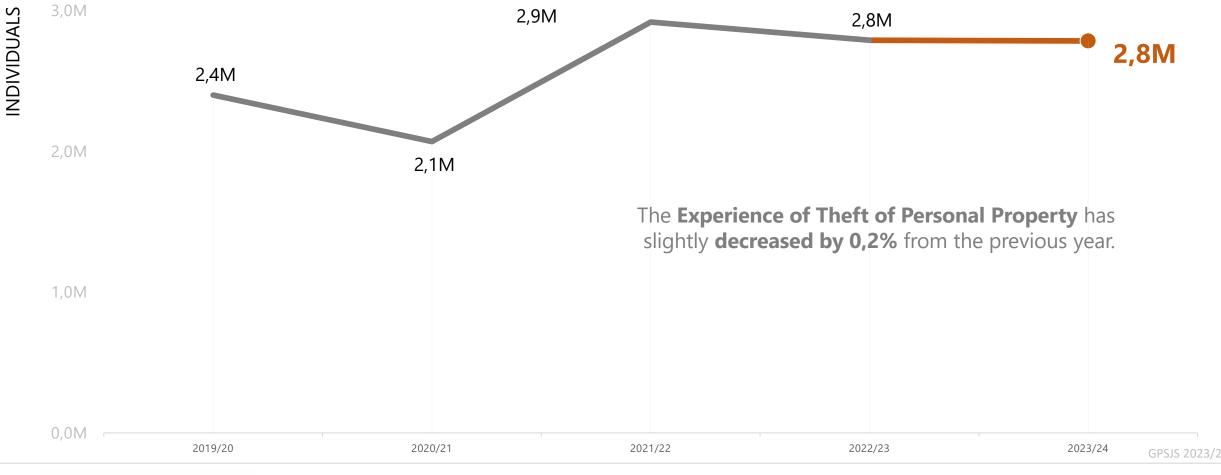


GP5J5 2023/24



2,8 Million individuals experienced theft of personal property during the past 5 years.

Number of individuals aged 16 and older that experienced theft of personal property **during the past 5 years**

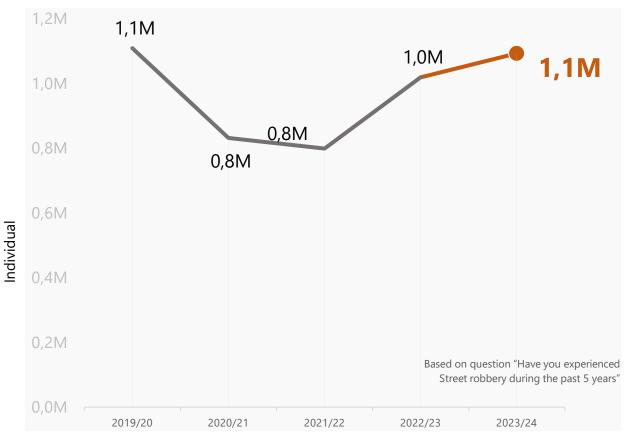






1,1M individuals experienced **Street Robbery** during the past 5 years.

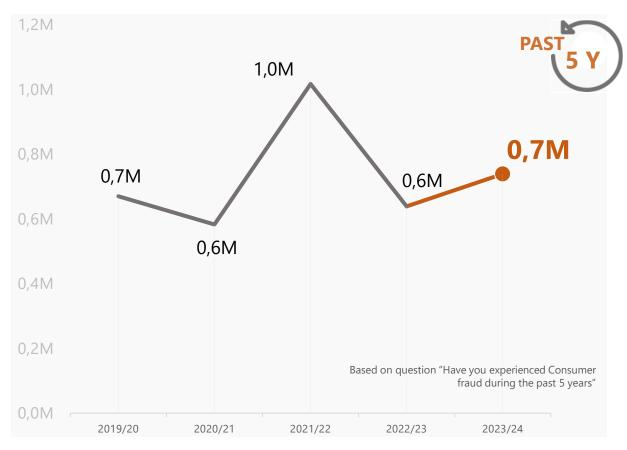
Number of individuals aged 16 and older that experienced street robbery during the past 5 years



The experience of **street robbery has increased by 7%** from the previous reporting period.

0,7M individuals experienced **Consumer Fraud** during the past 5 years.

Number of individuals aged 16 and older that experienced consumer fraud during the past 5 years



Consumer fraud increased by 16% from the previous period.

GPSJS 2023/24





650 000 individuals experienced **assault** during the past 5 years.

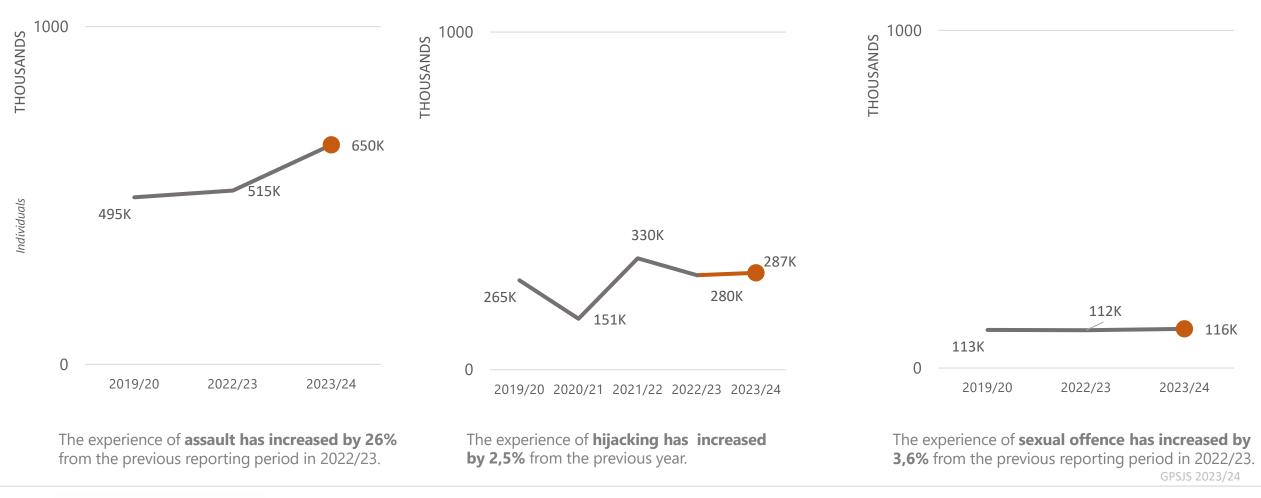
Number of individuals aged 16 and older that experienced assault during the past 5 years

287 000 individuals experienced **hijacking during the past 5 years.**

Number of individuals aged 16 and older that experienced hijacking during the past 5 years

116 000 individuals experienced **sexual offence** during the past 5 years.

Number of individuals aged 16 and older that experienced Sexual offence during the past 5 years



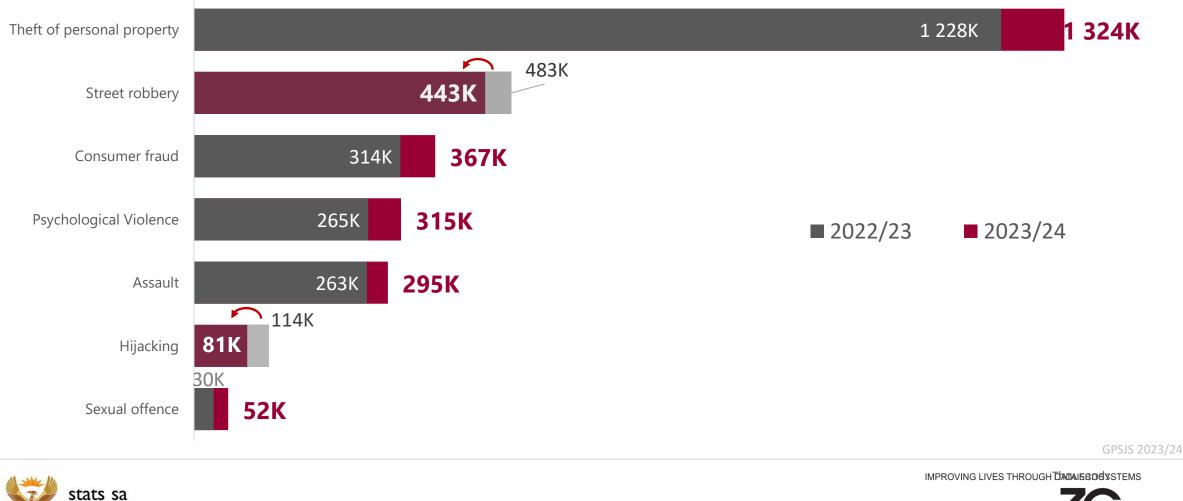


Individuals that experienced **Theft of Personal Property increased by 8% in** 2023/24 period.

Comparison of Number of individuals that experienced crime between 2022/23 and 2023/24

Department:

Statistics South Africa REPUBLIC OF SOUTH AFRICA



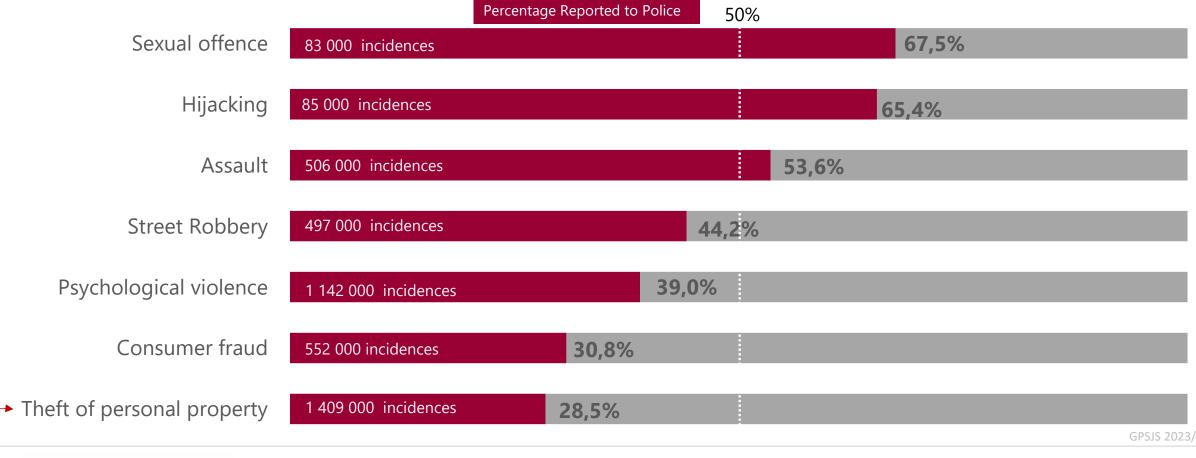
17



PAST

Only **28,5% of individuals** that experienced **Theft of Personal Property** reported some or all incidences to the police. A total of 1,4M incidences of theft of personal property occurred in 2023/24.

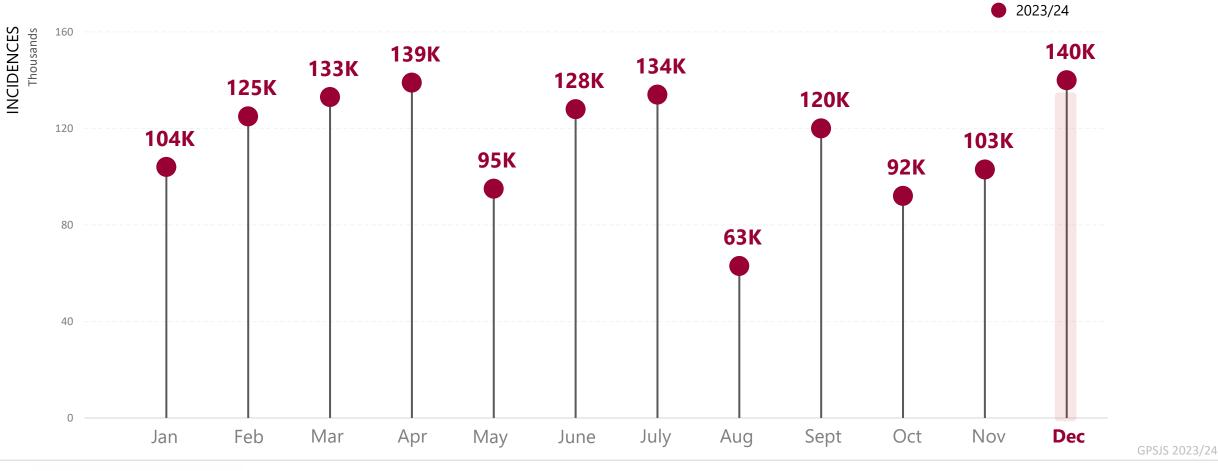
Percentage of individuals aged 16 years and older that reported incidences of specified type of crime to the police in the **12 months preceding the survey**







Theft of Personal Property **peaked in December** with **140 000** incidences



Number of incidences of Theft of Personal Property by month, 2023/24



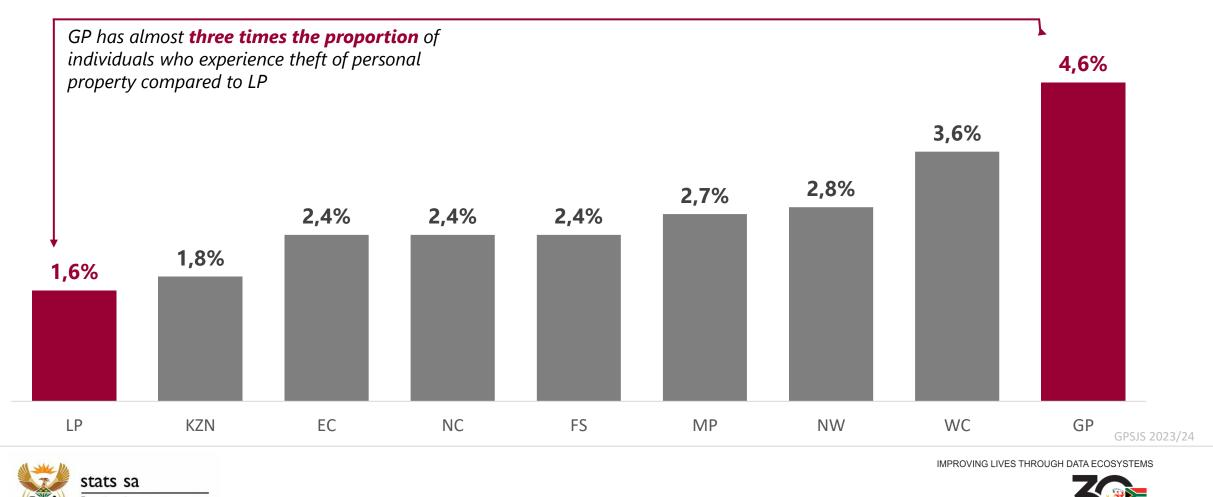
IMPROVING LIVES THROUGH DATA ECOSYSTEMS



PAST

Gauteng province has the highest proportion of individuals that experienced theft of personal property, and **Limpopo** has the lowest proportion.

Percentage of individuals who experience theft of personal property by province, 2023/24

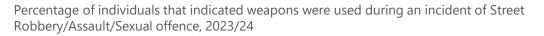


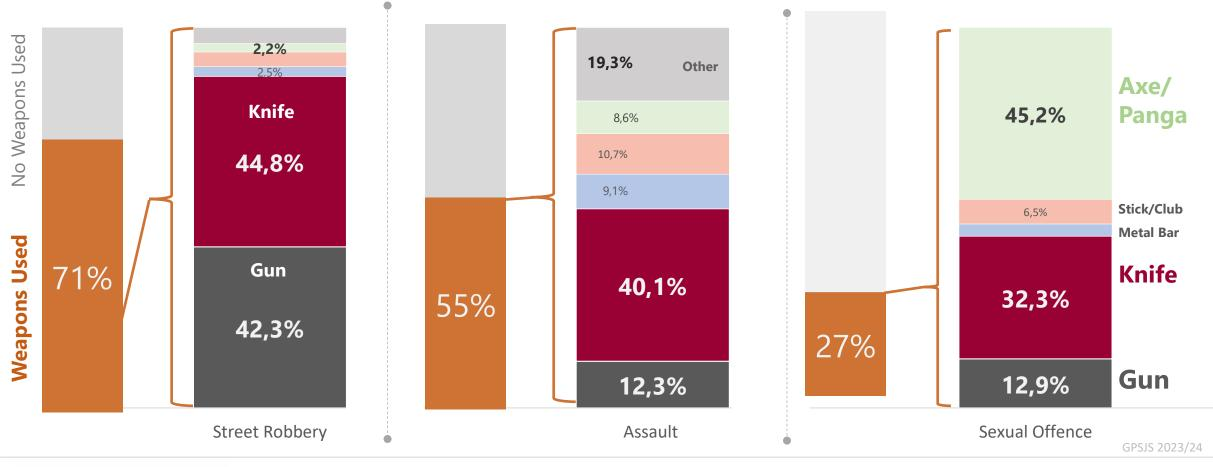
Department: Statistics South Africa REPUBLIC OF SOUTH AFRICA 20

Of the 71% that indicated weapons were used during an incident of **Street Robbery**, **44,8%** reported that a **knife was used**. Of the 55% that indicated weapons were used during an incident of **Assault**, **40,1%** reported that a **knife was used**.

Of the 27% that indicated weapons were used during an incident of **Sexual Offence**, **45,2% reported that an axe/panga was used.**

PAST 12 M





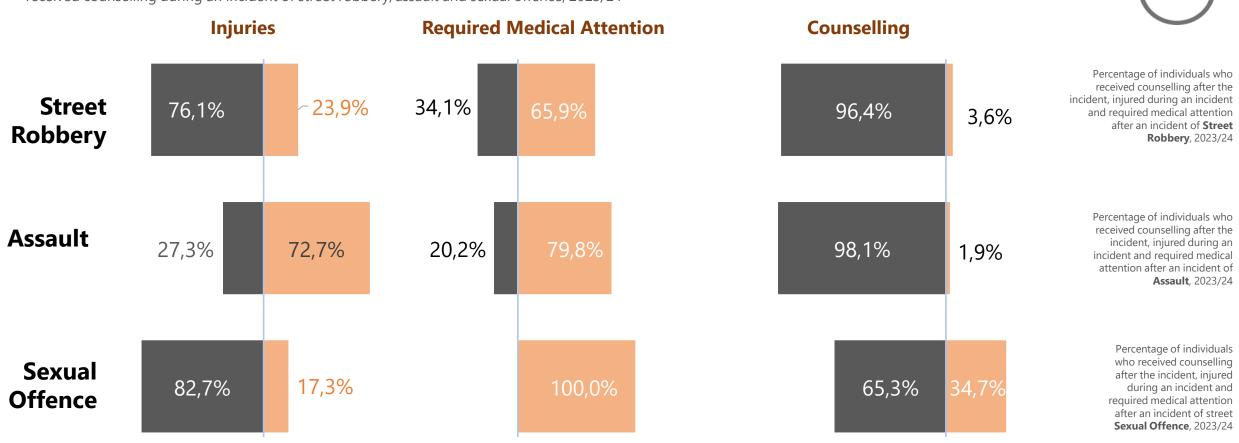


IMPROVING LIVES THROUGH DATA ECOSYSTEMS



Most injuries occurred during an incident of Assault (72,7%). Around 3,6% of those who experienced street robbery received counselling.

Percentage of individuals that indicated they were injured, required medical attention and received counselling during an incident of street robbery/assault and sexual offence, 2023/24



GPSJS 2023/24





IMPROVING LIVES THROUGH DATA ECOSYSTEMS



PAS

About 46% of individuals reported tha (Friend/acquaintance, Spouse or intimate partner, Relativ		the perpetrator c	of assault.	
Percentage of perpetrators of assault experienced by individuals aged 16 years and older, 2023/24			PA	
Unknown person 38,6%	Friend/ acquaintance 24,7%	Spouse or intimate partner 12,6% Relative/ other house member 8,9%	A mob (a group of people) 12,5% ehold Police 2,4% Other	

IMPROVING LIVES THROUGH DATA ECOSYSTEMS



GPSJS 2023/24

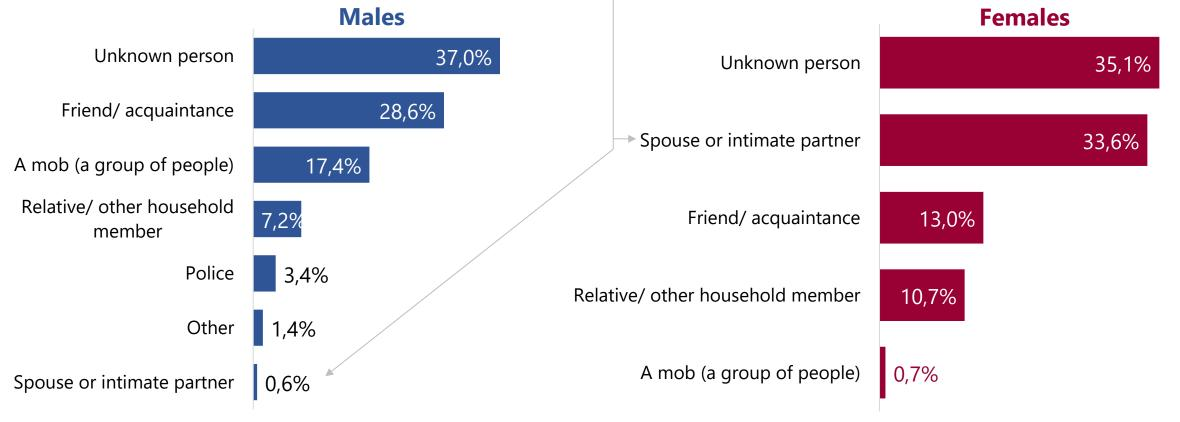


About 34% of female individuals reported that a spouse or intimate partner was the perpetrator of

assault. 57,3% of female individuals reported that a known person was the perpetrator of assault (*Friend/acquaintance, Spouse or intimate partner, Relative/ other household member*)

Percentage of perpetrators of assault experienced by the individuals 16 years and older, 2023/24

PAST 12 M



GPSJS 2023/24





Almost 23% of individuals reported that an incident of Assault occurred at home.

Place where the assault incident occurred, 2023/24



In the street in a residential area/ shops/ offices 49,7% At home 22,5%

At an entertainment area/ bar/ tavern 8,9%			In someone else's home 4,4%	
	In a shop or place business 3,5%	of	In th workpl 2,39	ace
In an open space, like a field or park 4.2%	At school 1.5%	tra	public nsport ation	While traveling on public trave.



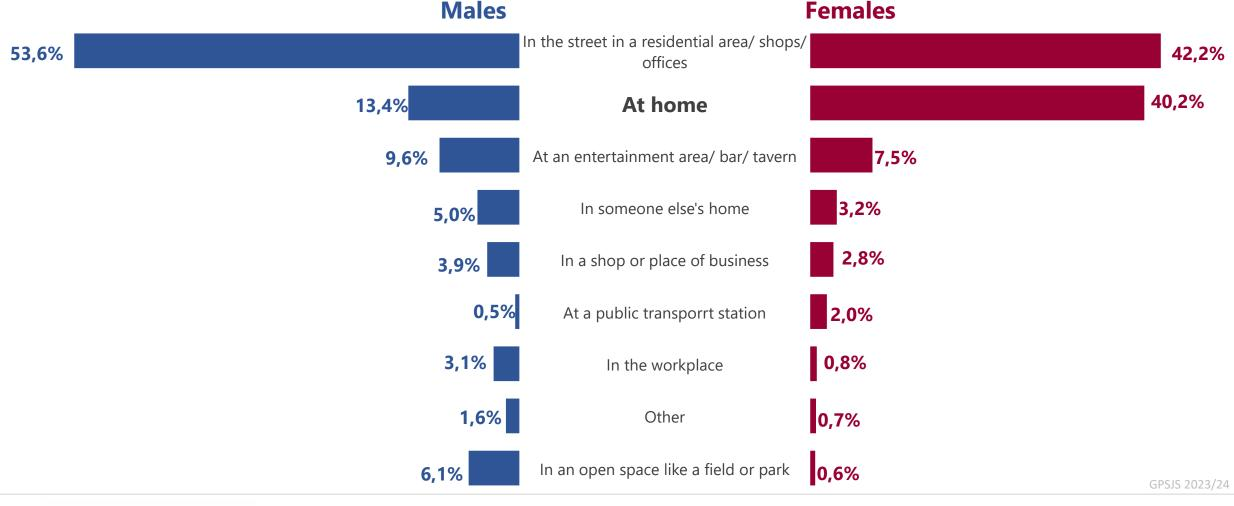




About 40% of female individuals reported that **an incident of Assault occurred at home**. Only 13,4% of male individuals reported that an incident of assault occurred at home



Place where the assault incident occurred by sex, 2023/24

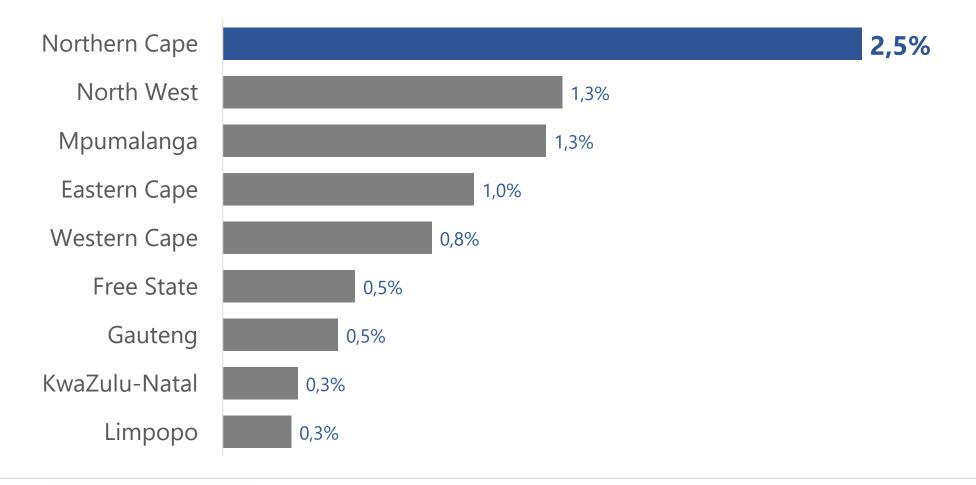






A larger proportion of **persons in Northern Cape province** experienced assault compared to people in other provinces

Percentage of individuals aged 16 years and older who experienced assault, 2023/24



GPSJS 2023/24





Psychological violence was measured for the first time in the GPSJS 2022/23

It involves non-physical harassment, if somebody made offensive, threatening or humiliating comments to you, insulting or calling you names.



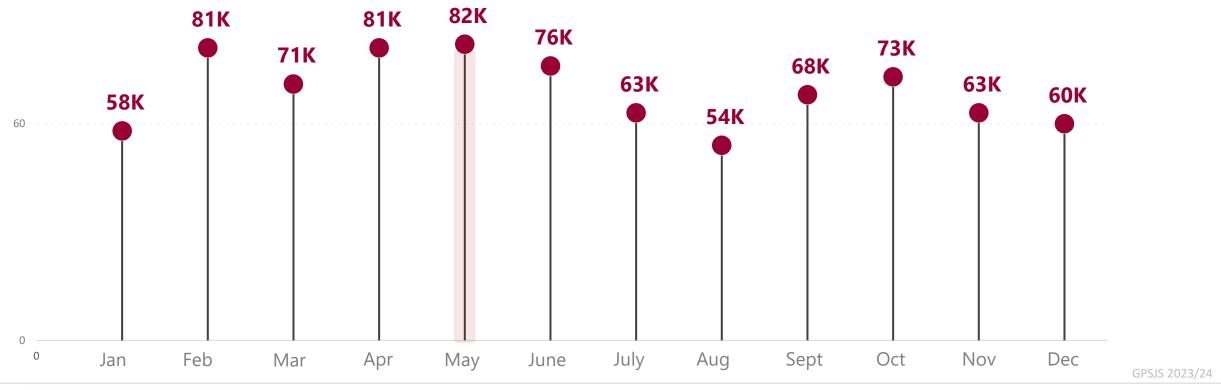


Psychological violence **peaked in May, April and February.**

Number of incidences of psychological violence by month, 2023/24

INCIDENCES





Stats sa Department: Statistics South Africa REPUBLIC OF SOUTH AFRICA

29

IMPROVING LIVES THROUGH DATA ECOSYSTEMS

2023/24

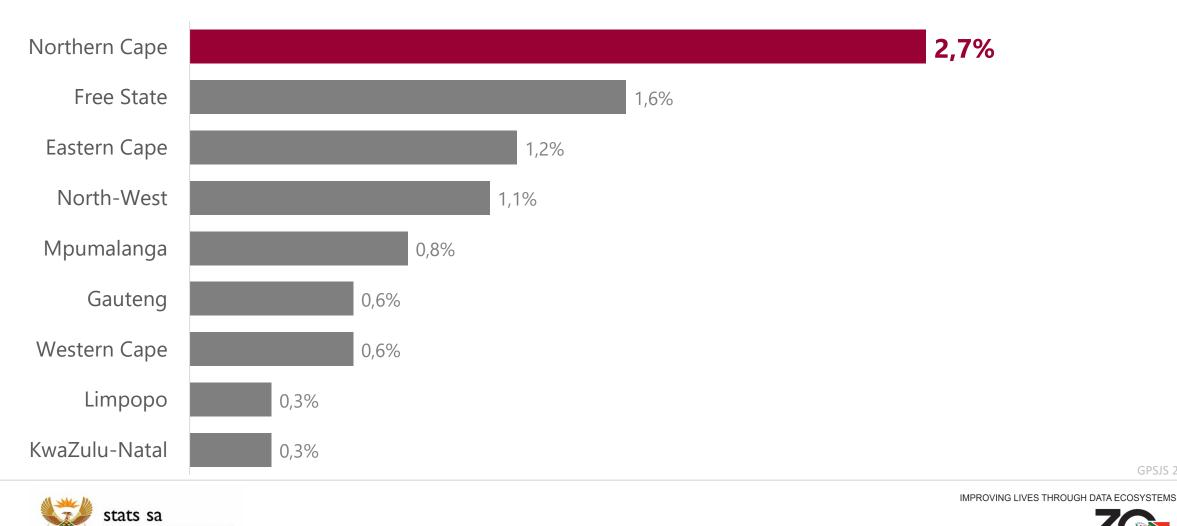


A larger proportion of **persons in Northern Cape province** experienced psychological violence compared to people in other provinces

Percentage of persons aged 16 years and older who experienced psychological violence, 2023/24

Department:

Statistics South Africa REPUBLIC OF SOUTH AFRICA



30



Individual perceptions of their safety

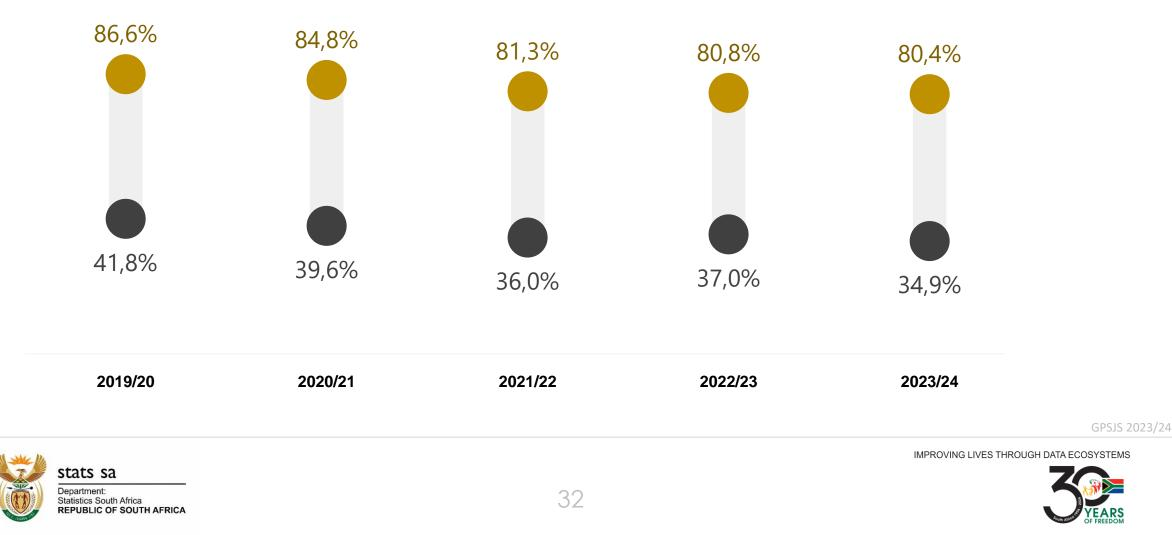






Individuals who felt safe walking alone in their neighbourhoods **during the day** decreased from 80,8% in 2022/23 to 80,4% in 2023/24. Those who felt safe walking alone **at night** decreased from 37,0% in 2022/23 to 34,9% in 2023/24.

Percentage of individuals who felt safe ("Very safe" and "Fairly safe") walking alone in their neighbourhood during **daytime** vs during **the night**.



More females (45,7%) felt very unsafe walking alone at night in their neighbourhood compared to males.

Percentage of individuals aged 16 years and older: Feelings of safety when walking alone in their areas of residence when it is dark by sex, 2023/24

	Very Unsafe	A Bit Unsafe	Fairly Safe	Very Safe
FEMALES	45,7%	21,8%	22,6%	10,0%
MALES	39,8%	23,0%	25,4%	11,8%

GPSJS 2023/24

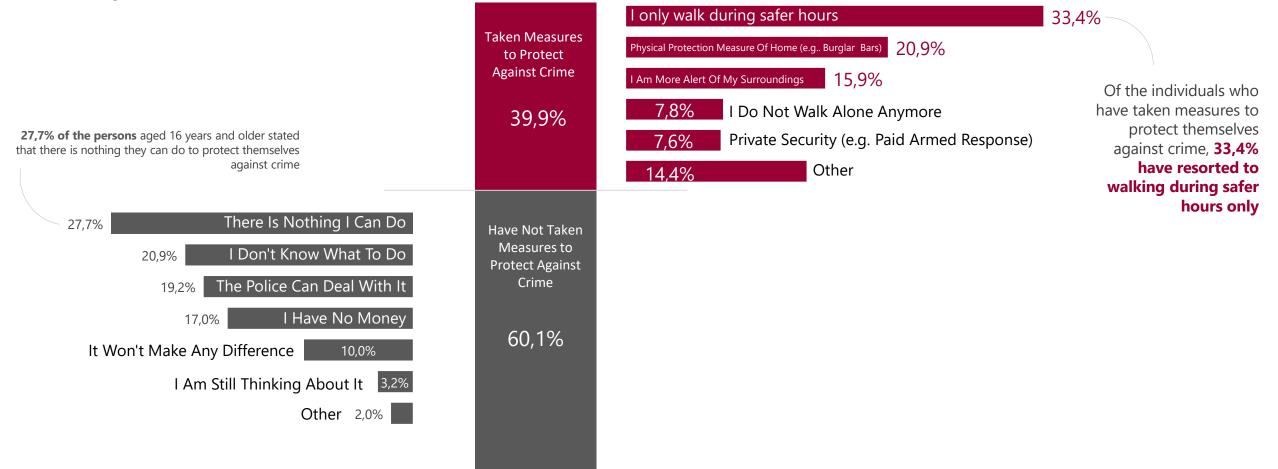


33



39,9% individuals aged 16 years and older have done something to protect themselves against crime in 2023/24

Individuals aged 16 years and older on what they have done to protect themselves against crime, 2023/24



GPSJS 2023/24



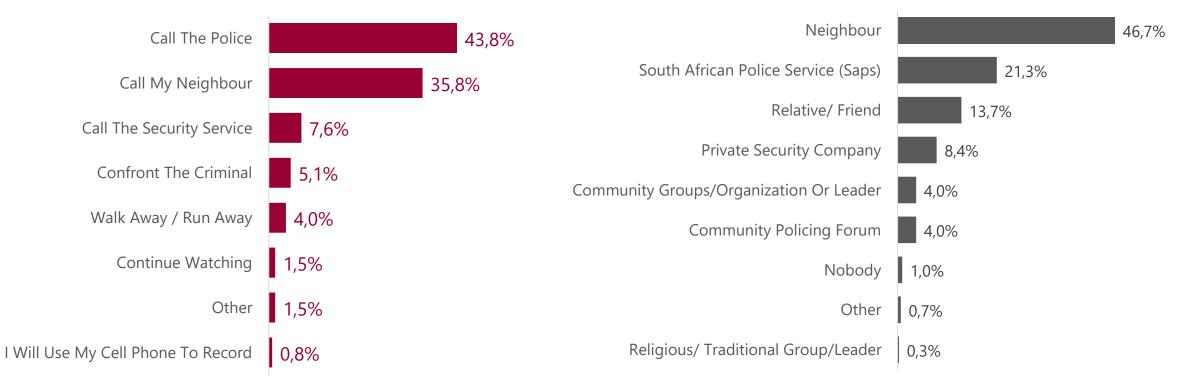


43,8% of persons aged 16 years and older indicated the first thing they will do **if they see** a person **committing crime** is to call the police

Percentage of individuals aged 16 years and older: First thing they will do if they **see a person** committing a crime, 2023/24

46,7% of individuals aged 16 years and older indicated they will contact their neighbour first **if they suspect** they may be victims of crime.

First person to be contacted to come to the rescue if individuals aged 16 years and older **suspect** that they or their household member may become a **victim of crime**, 2023/24





GPSJS 2023/24





Household level crime

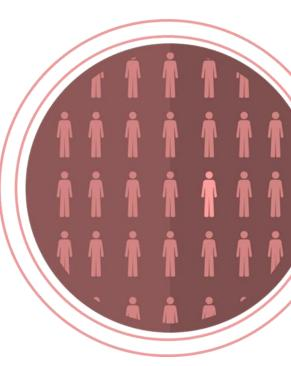
An estimated 1,5 million incidences of housebreaking occurred in 2023/24, affecting 1,1 million households in South Africa.

Individual level crime

An estimated 1,4 million incidences of theft of personal property occurred in 2023/24, affecting 1,3 million individuals aged 16 years and older. The number of affected individuals represents 3,0% of the population.

Feelings of safety

About 80,4% of the population felt safe walking alone in their neighbourhood during the day while 34,9% felt safe walking alone in their neighbourhood at night.



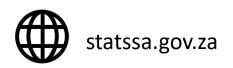








Ndzi hela kwala!





twitter.com/StatsSA





Stats Sa Department: Statistics South Africa REPUBLIC OF SOUTH AFRICA

